OVB Holding AG

Conference Call Half-year Report 2016

1 January – 30 June 2016

- 46 years of experience
- Represented in 14 European countries
- 3.26 million clients
- More than 5,100 financial advisors
- More than 100 product partners



Cologne, 10 August 2016 Mario Freis, CEO Oskar Heitz, CFO



Agenda



- 1 Overview of H1 2016
- 2 Development of our growth drivers: clients and financial advisors
- Total sales commission / Regional diversification / Product mix
- 4 Financial information in detail
- 5 General conditions and outlook for 2016
- 6 Disclaimer / Financial calendar / Contact

Overview of H1 2016

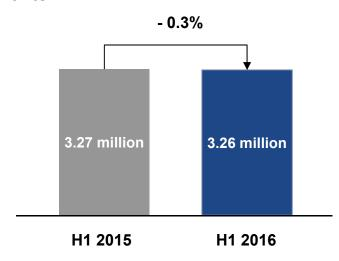


	H1 2015	H1 2016	Change
Total sales commission	€110.9 million	€115.8 million	+ 4.4%
EBIT	€6.1 million	€8.0 million	+ 32.8%
Consolidated net income	€4.2 million	€6.1 million	+ 46.6%
Earnings per share	€0.29	€0.43	+ 46.6%

- Factors behind positive business development:
 - Essentially stable development in the Central and Eastern Europe segment
 - Strong business performance in the Germany segment
 - Dynamic growth in the Southern and Western Europe segment

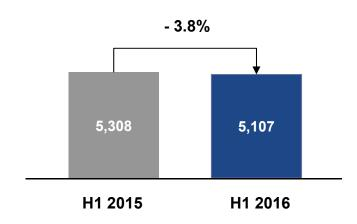
Development of clients and financial advisors

Clients



- Central and Eastern Europe: slight decrease at a high level (- 1.8% year-on-year)
- Germany: slight decrease due to demographic factors (- 1.4% year-on-year)
- Southern and Western Europe: substantial increase (+ 10.1% year-on-year)

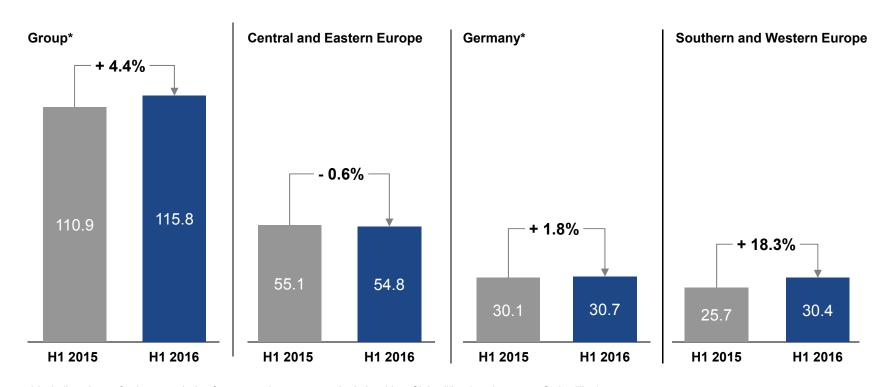
Financial advisors



- Central and Eastern Europe: number of financial advisors in Czech Republic and Poland affected by regulation (overall - 8.7% year-on-year)
- Germany: number of financial advisors stable (- 0.1% year-on-year)
- Southern and Western Europe: significant rise (+ 14.2% year-on-year)
- Overall: slight rise compared with 31 Dec. 2015 (5,062 financial advisors)

Total sales commission by segment (in € million, rounded)





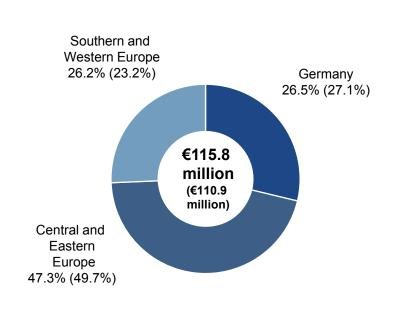
^{*} Including share of sales commission from secondary contractual relationships: €6.3 million (previous year: €7.8 million)

Sales development exceeds expectations in all three segments

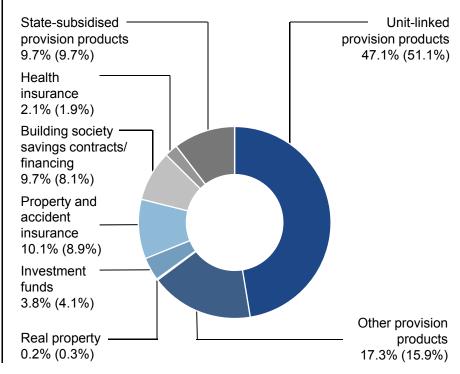
Regional diversification and product mix



Total sales commission H1 2016 (H1 2015) by region



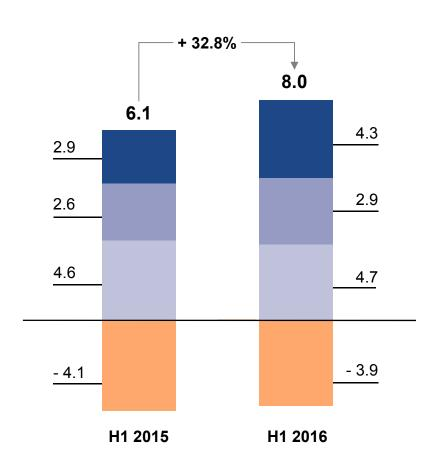
Composition of new business H1 2016 (H1 2015)



- Structure of new business more broad-based than in previous year
- Focus on real value maintained

EBIT development by segment (in € million, rounded)





- EBIT development primarily driven by positive sales performance
- Earnings growth in all segments
- Southern and Western Europe posts strongest growth at 47.9%
- Cost discipline

- Southern and Western Europe
- Germany
- Central and Eastern Europe
- Central units and consolidation

Selected items of the consolidated income statement



(in € million, rounded)	H1 2016	H1 2015	Change	
Total sales commission*	115.8	110.9	+ 4.4%	
Other operating income	3.7	4.7	- 19.6%	 Decrease due in particular to lower third- party income at service companies.
Brokerage expenses**	- 78.7	- 76.5	+ 2.9%	party income at service companies.
Gross profit	37.1	34.4	+ 7.8%	Increased gross profit
Other operating expenses	- 17.9	- 17.7	+ 1.2%	 Moderate rise in view of business expansion
Personnel expenses	- 13.2	- 13.6	- 3.2%	Positive impact of restructuring in Germany
Depreciation and amortisation	- 1.7	- 1.7	± 0.0%	Summer, and the summer of the
EBIT	8.0	6.1	+ 32.9%	 Significant rise in EBIT
Net financial income	0.6	0.3	+ 84.0%	
Taxes	- 2.4	- 2.0	+ 17.7%	
Consolidated net income***	6.1	4.2	+ 46.6%	
Earnings per share (in €)	0.43	0.29	+ 46.6%	

 ^{*} Of which brokerage income of €109.5 million according to the income statement (previous year: €103.1 million)
 ** Brokerage expenses of €72.4 million according to the income statement (previous year: €68.7 million)

^{***} Consolidated net income after non-controlling interests

General conditions and outlook for 2016



Unchanged conditions

- Long-term business potential in the area of private insurance and pension provision continues to exist throughout Europe (demography, risk of old-age poverty, etc.)
- A changing regulatory environment poses one of the greatest challenges
- Low interest rates are influencing our business

Outlook raised

Based on the results for the first six months of 2016, OVB is forecasting:

- Slight year-on-year increase in sales (previously: close to the prior-year level)
- Substantial (previously: slight) increase in operating income

Disclaimer



The information in this document in some cases includes forward-looking statements that are based on assumptions and expectations and are subject to unforeseeable risks.

If the assumptions regarding the further internal and external growth of the company prove to be inaccurate or if other unforeseeable risks materialise, it cannot be ruled out that the actual net assets, financial position and results of operations of the company may differ significantly and adversely from the assumptions and expectations expressed in this document. Such deviations may be caused, for example, by changes in the economic situation, the competitive situation, changes in legislation or tax changes.

OVB Holding AG therefore cannot guarantee that the actual development of the net assets, financial position and results of operations of the company will correspond to the statements contained in this document and does not undertake any obligation to update the statements contained in this document.

6

Contact



OVB Holding AG

Heumarkt 1 50667 Cologne Germany

www.ovb.eu

Jürgen Kotulla Brigitte Bonifer

General Manager/Prokurist* Director/Prokuristin*

Marketing/Communications Investor Relations

Tel.: +49 (0) 221 - 2015 - 233 Tel.: +49 (0) 221 - 2015 - 288

Fax: +49 (0) 221 - 2015 - 224 Fax: +49 (0) 221 - 2015 - 325

E-mail: jkotulla@ovb.de E-mail: bbonifer@ovb.de

^{*(}authorised signatory with general power of attorney)

Financial calendar 2016/2017



2016 financial year

August 2016			
10 August 2016	Cologne	Results for the second quarter of 2016 and conference call	
November 2016			
10 November 2016	Cologne	Results for the third quarter of 2016 and conference call	
2016 financial year			
March 2017			
28 March 2017	Frankfurt/Main	Publication of the 2016 annual financial statements, annual report, analyst conference	
May 2016			
10 May 2017	Cologne	Results for the first quarter of 2017 and conference call	
June 2016			
2 June 2017	Cologne	Annual General Meeting 2017	
August 2016			
14 August 2016	Cologne	Results for the second quarter of 2017 and conference call	
November 2016			
13 November 2016	Cologne	Results for the third quarter of 2017 and conference call	