# **OVB Holding AG**

## **2017 Annual General Meeting**

- 47 years of experience
- Represented in 14 European countries
- 3.28 million clients
- Around 5,000 financial advisors
- More than 100 product partners



OVB Allfinanz – simply better! OVB





- 1 The 2016 financial year an overview
  - 2 Overview of Q1 2017
- Financial year 2017 outlook and current environment
- 4 Future strategic orientation





	2015	2016	Change
Total sales commissions	€224.7 million	€231.8 million	+ 3.1%
EBIT	€14.0 million	€16.5 million	+ 17.7%
Consolidated net income	€9.4 million	€12.5 million	+ 33.7%
Earnings per share	€0.66	€0.88	+ 33.7%

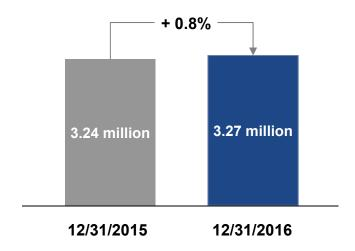
- OVB Group achieves sales increase and significant earnings growth
- Positive development supported by all segments
- Dividend proposal €0.75 per share an increase of 15.4%

## **Development of clients and financial advisors**



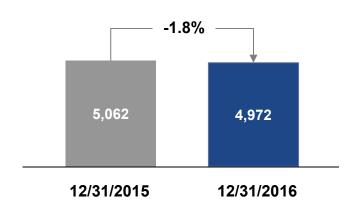
#### **Clients**

- Central and Eastern Europe:
   Essentially stable at a high level (-0.4%\*)
- Germany:
   Decrease due to demographic factors (-1.4%\*)
- Southern and Western Europe: Substantial increase (+11.3%\*)



#### **Financial advisors**

- Central and Eastern Europe: Slight decrease (- 4,6 %\*)
- Germany: Stable performance (-0.7%\*)
- Southern and Western Europe:
   Significant rise (+9.3%\*)

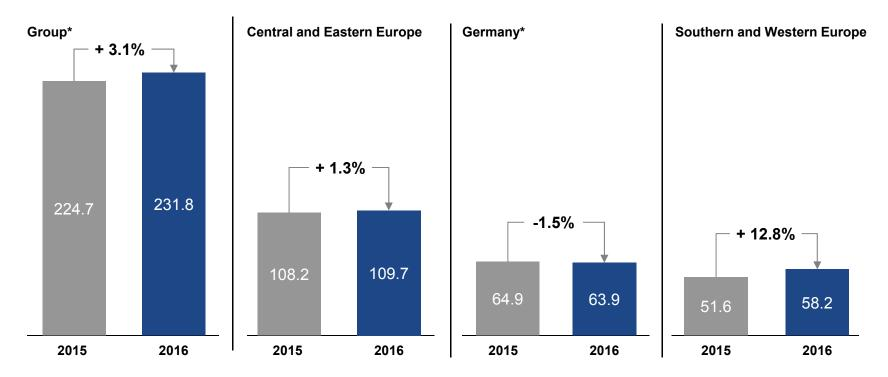


\* year-on-year

## **Total sales commissions by segment**



- Solid growth in total sales commissions by 3.1% to €231.8 million
- Central and Eastern Europe remains the segment with strongest sales

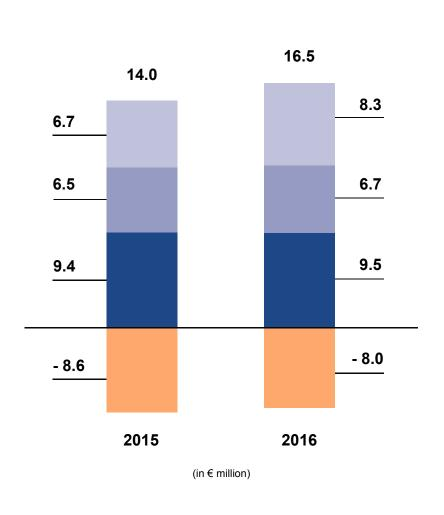


(in € million)

<sup>\*</sup> Including share of sales commissions from secondary contractual relationships: €13.1 million (previous year: €14.6 million)

## **Increase in EBIT based on growth in sales**



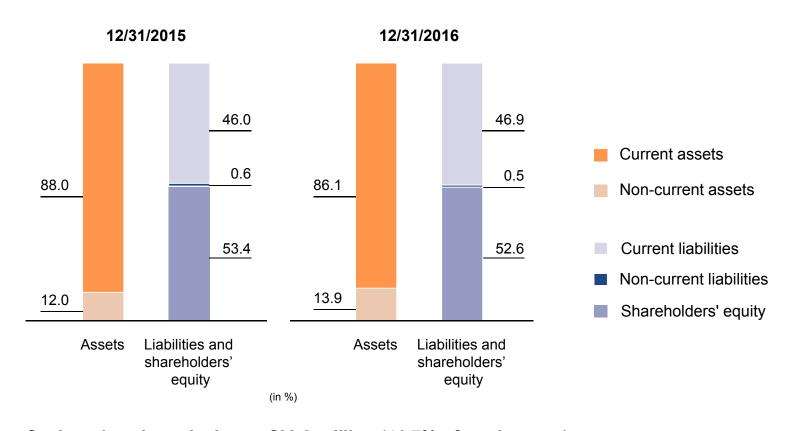


- Operating income rises significantly by 17.7%
- All three operational segments contribute to growth in earnings

- Southern and Western Europe
- Germany
- Central and Eastern Europe
- Central units and consolidation

## **Balance sheet structure reflects financial strength**





Cash and cash equivalents: €69.9 million (41.7% of total assets)

Equity ratio: 52.6%

**Equity return: 14.5%** 



## Q1 2017: Successful start to the financial year

	Q1/2016	Q1/2017	Change
Total sales commissions	€57.1 million	€58.4 million	+ 2.3%
EBIT	€3.0 million	€3.3 million	+ 11.6%
Consolidated net income	€2.0 million	€2.5 million	+ 21.2%
Earnings per share	€0.14	€0.17	+ 21.2%

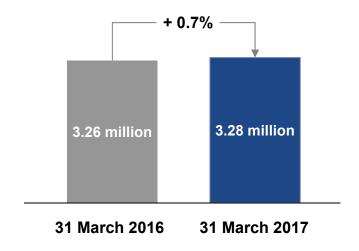
- Good start to the new financial year 2017
- Sales growth and sharp increase in operating income
- Consolidated net income surges

## **Development of clients and financial advisors**



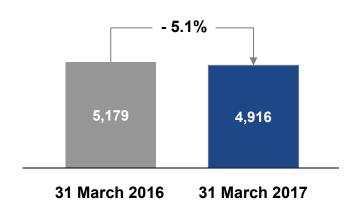
#### **Clients**

- Central and Eastern Europe: slight increase at a high level
- Germany: Decrease largely due to demographic factors
- Southern and Western Europe: Significant rise



#### **Financial advisors**

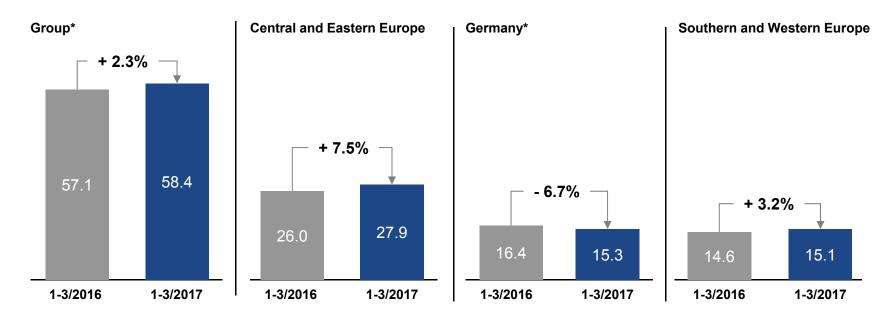
- Central and Eastern Europe: Slight fall
- Germany: Virtually stable
- Southern and Western Europe: Further rise



## **Total sales commissions by segment**



- 2.3% growth in total sales commissions
- Southern and Western Europe remain on growth track, Central and Eastern Europe with strong growth signal at the start of the year
- Impact of the German Life Insurance Reform Act in Germany increasingly tangible

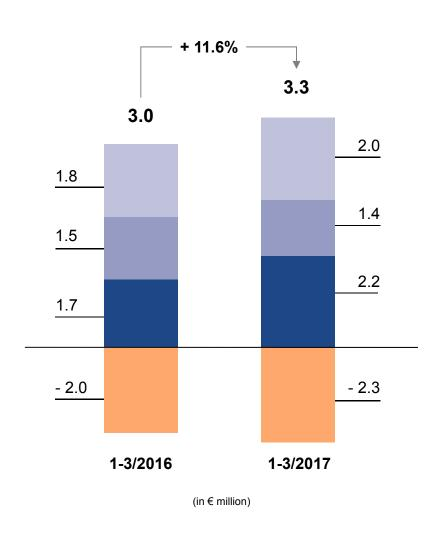


(in € million)

<sup>\*</sup> Includes: share of sales commissions from secondary contractual relationships of €3.7 million (previous year: €3.7 million)

## **EBIT** performance by segment





- Considerable improvements in earnings in the Central and Eastern Europe and Southern and Western Europe segments
- Further rise in EBIT margins in these segments
- Germany keeps EBIT margin stable
- EBIT development includes initial expenses for further strategic measures
- Southern and Western Europe
- Germany
- Central and Eastern Europe
- Central units and consolidation

## 2017 outlook and current environment



#### Confirmation of the forecast for 2017 as a whole

As things stand, OVB's expectations for the entire year are:

- Sales up slightly on the previous year
- Operating income on par with the previous year

#### **Unchanged conditions**

Considerable changes to regulatory environment pose a major challenge; low interest rates are influencing our business

Long-term business potential in the area of private pension provision and insurance remains unchanged throughout Europe

## Significant strengths of the OVB performance profile



#### **Clients**

- Comprehensive one-stop financial consulting for broad sections of the population in Europe
- Premium Select Strategy as assurance of quality

## Financial advisors / employees

- Reliable framework for independent entrepreneurial activity
- Competitive contractual conditions, social security and international career opportunities
- Fair, professional and financially strong partner

#### **Product partners**

- Qualified international sales network
- Reliable and stable
- Qualified training for young financial brokers and attraction of young clients

#### **Shareholders**

- Balanced opportunity/risk profile from activities in 14 European countries
- Attractive dividend yield

# **Elementary components of the corporate strategy OVB Evolution 2022**





#### **Our vision**



We aspire to offer the best one-stop financial consulting with our highly qualified financial advisors.

Our service protects our clients in Europe from the financial consequences of a number of risks, and helps them to realise their personal goals and aspirations.

When people in Europe are asked who is there for them as a partner for all financial questions, the answer is **OVB**.

## Contact



## **OVB Holding AG**

Heumarkt 1 50667 Cologne Germany

www.ovb.eu

## Jürgen Kotulla

General Manager/Prokurist (authorised signatory with general power of attorney) Marketing/Communications

Tel.: +49 221 2015-233
Fax: +49 221 2015-224
E-mail: jkotulla@ovb.de

## **Brigitte Bonifer**

Director/Prokuristin
(authorised signatory with
general power of attorney)
Investor Relations

Tel.: +49 221 2015-288
Fax: +49 221 2015-325
E-mail: bbonifer@ovb.de

## **Disclaimer**



The information in this document in some cases includes forward-looking statements that are based on assumptions and expectations and are subject to unforeseeable risks.

If the assumptions regarding the further internal and external growth of the company prove to be inaccurate or if other unforeseeable risks materialise, it cannot be ruled out that the actual net assets, financial position and results of operations of the company may differ significantly and adversely from the assumptions and expectations expressed in this document. Such deviations may be caused, for example, by changes in the economic situation, the competitive situation, changes in legislation or tax changes.

OVB Holding AG therefore cannot guarantee that the actual development of the net assets, financial position and results of operations of the company will correspond to the statements contained in this document and does not undertake any obligation to update the statements contained in this document.